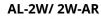
HELGE




ELEMENTS





157 cm

AL-2,5W/ 2,5W-AR



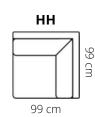
177 cm

AL-3W/3W-AR



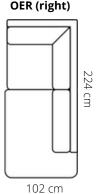
197 cm

AL-LG (arm left) LG-AR (arm right)





Recamiere OEL (left) OER (right)



STITCHING



flat seam

LEGS



black or alu

HEIGHT: 89 cm DEPTH: 102 cm SEAT DEPTH: 60 cm **SEAT HEIGHT: 48 cm ARM HEIGHT: 71 cm**

FRAME



beechwood



chipboard

FILLING



foam SG 23



PRODUCT INFO

fibre wool



SUSPENSION



foam SG 40



fibre wool



Caution: with the use of different moulds, the stitchery of models in fabrics can be different from the stitchery of the same models in leather. All sizes are approximate, technical and stylistic changes and typing errors are reserved.

